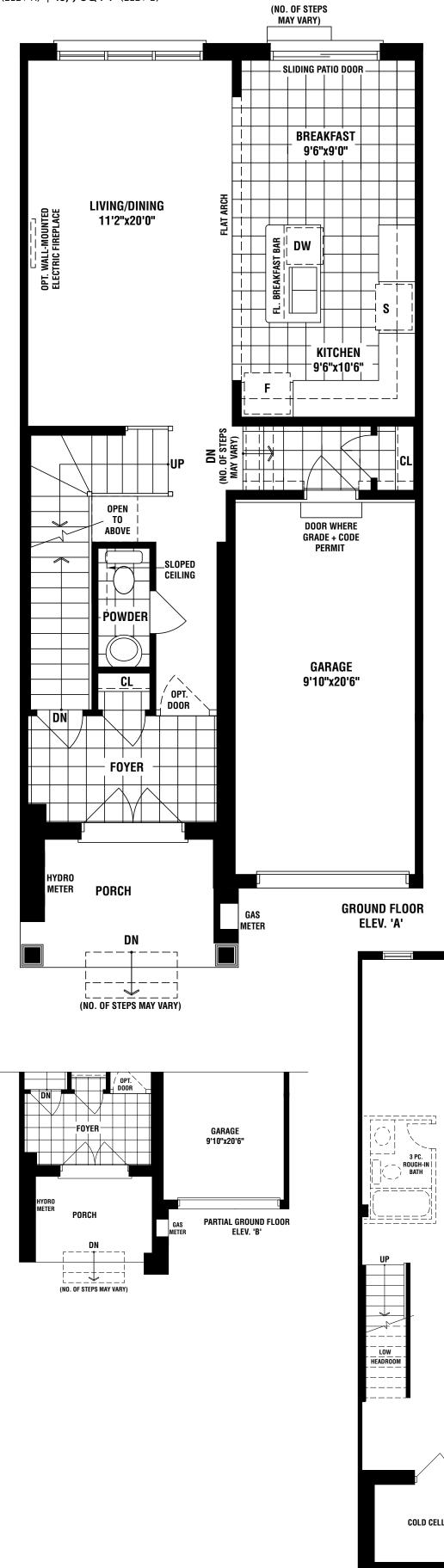
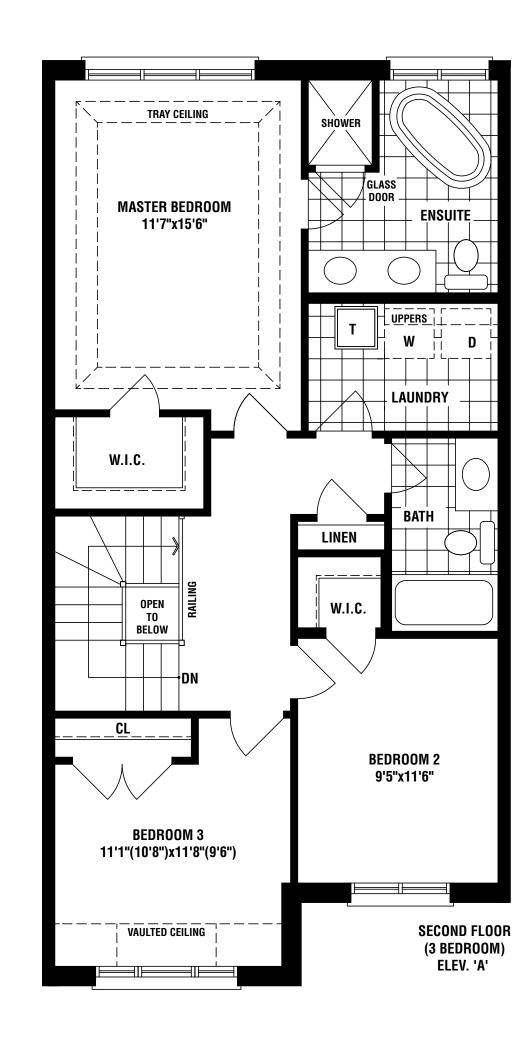
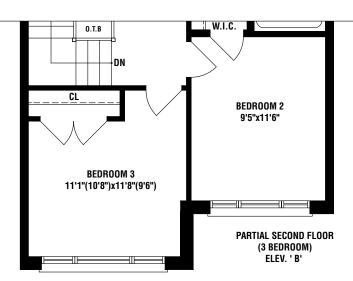
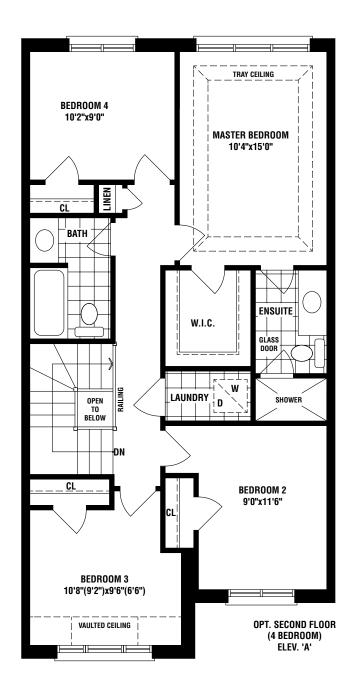
1679 SQ FT (ELEV A) | **1679 SQ FT** (ELEV B)





FREEHOLD TOWNHOME DESIGNS





COLD CELLAR

UNFINISHED BASEMENT

т

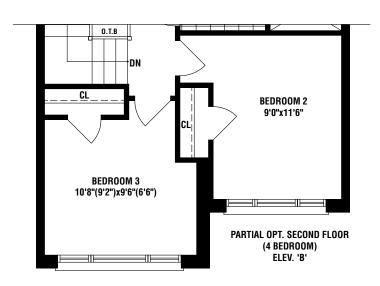
LOW HEADROOM (IF REQ'D)

UNEXCAVATED

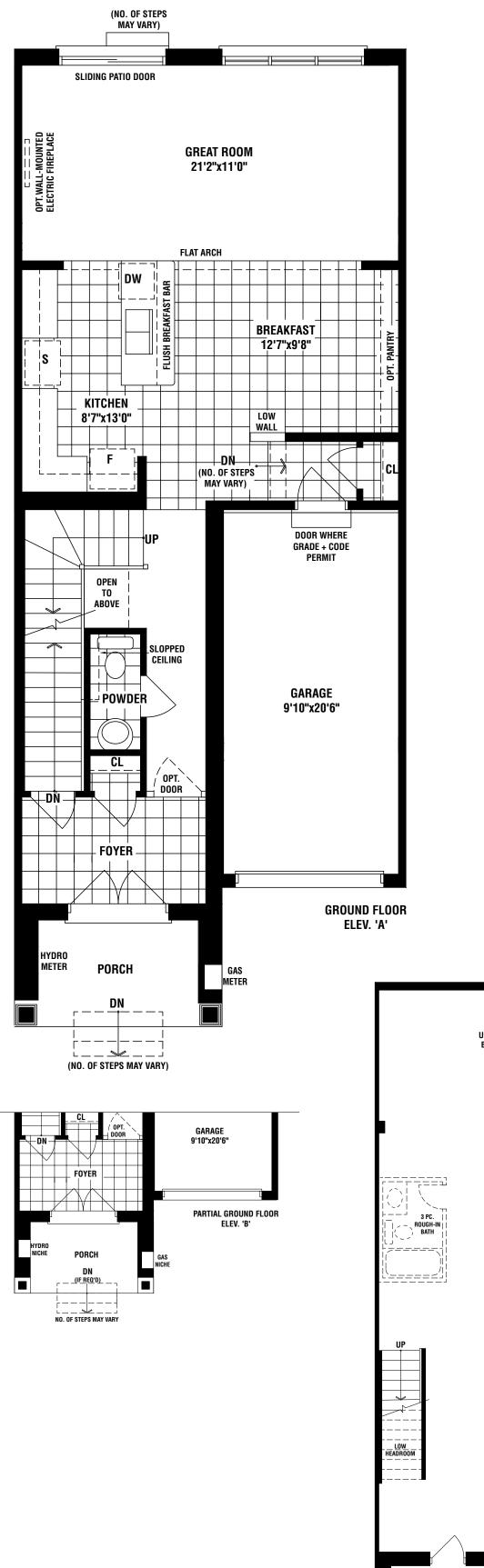
BASEMENT PLAN ELEV. 'A' & 'B'

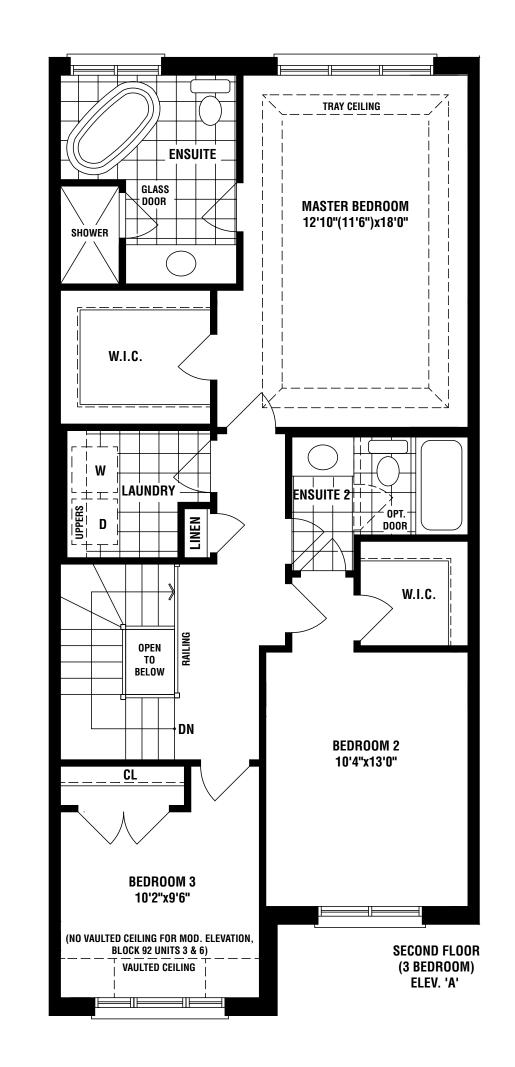
LINE FOR ELEV. 'B' $[_ _ _$

The floorplans and elevations shown, dimensions, specifications and architectural detailing are pre-construction plans and may be revised or improved as necessitated by architectural controls and the construction process. All dimensions are approximate. Actual usable floor space may vary from the stated area. House may be reversed and Purchaser agrees to accept same. Specifications subject to change without notice. Steps may vary at any exterior entrance.Illustrations are Artist's concept. Exterior railings on plans only as required by grade. E. & O.E. WMTH-3 01/21

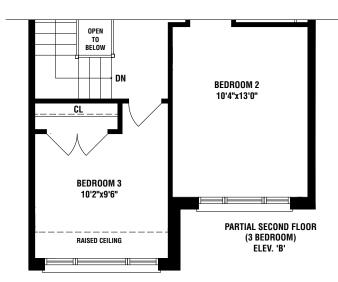


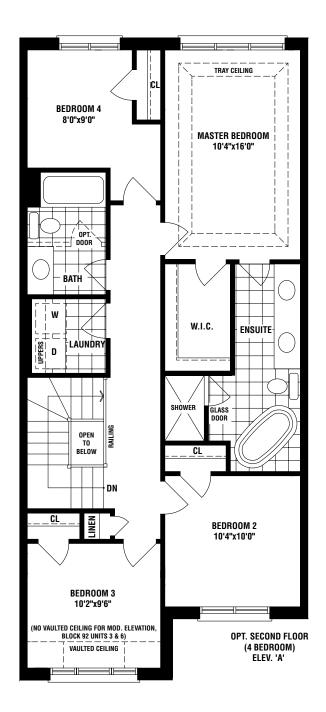
1863 SQ FT (ELEV A) | 1863 SQ FT (ELEV B)

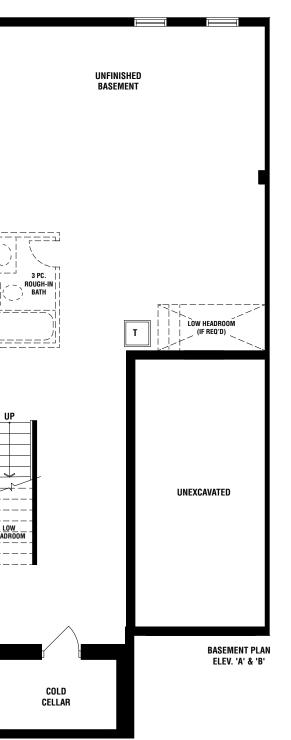


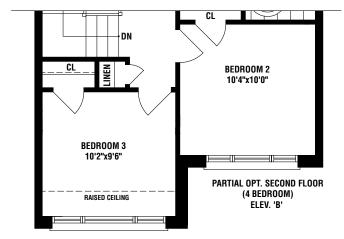


FREEHOLD TOWNHOME DESIGNS









The floorplans and elevations shown, dimensions, specifications and architectural detailing are pre-construction plans and may be revised or improved as necessitated by architectural controls and the construction process. All dimensions are approximate. Actual usable floor space may vary from the stated area. House may be reversed and Purchaser agrees to accept same. Specifications subject to change without notice. Steps may vary at any exterior entrance.Illustrations are Artist's concept. Exterior railings on plans only as required by grade. E. & O.E. WMTH-4_01/21

1886 SQ FT (ELEV A) | 1886 SQ FT (ELEV B)

FREEHOLD TOWNHOME DESIGNS



The floorplans and elevations shown, dimensions, specifications and architectural detailing are pre-construction plans and may be revised or improved as necessitated by architectural controls and the construction process. All dimensions are approximate. Actual usable floor space may vary from the stated area. House may be reversed and Purchaser agrees to accept same. Specifications subject to change without notice. Steps may vary at any exterior entrance.Illustrations are Artist's concept. Exterior railings on plans only as required by grade. E. & O.E. WMTH-5E or/21

PORCH

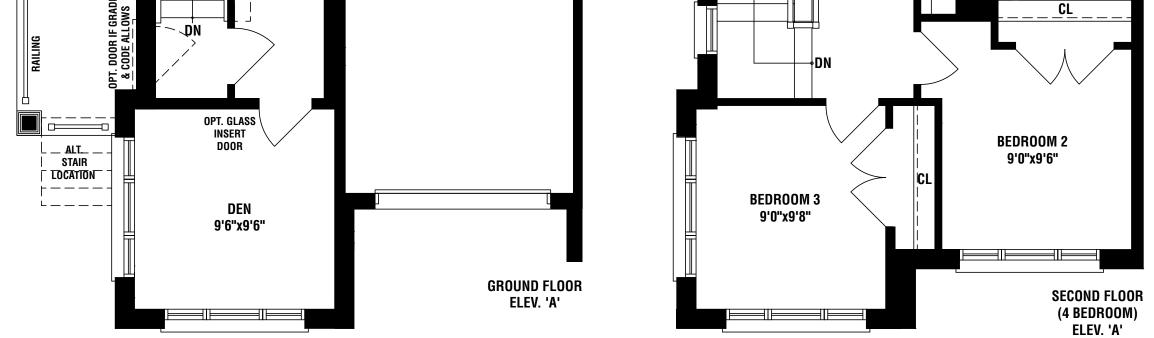
(NO. OF STEPS MAY VAR)

2059 SQ FT (ELEV A)

FREEHOLD TOWNHOME DESIGNS

BASEMENT ELEV. 'A'





The floorplans and elevations shown, dimensions, specifications and architectural detailing are pre-construction plans and may be revised or improved as necessitated by architectural controls and the construction process. All dimensions are approximate. Actual usable floor space may vary from the stated area. House may be reversed and Purchaser agrees to accept same. Specifications subject to change without notice. Steps may vary at any exterior entrance.Illustrations are Artist's concept. Exterior railings on plans only as required by grade. E. & O.E. WMTH-6C 01/21