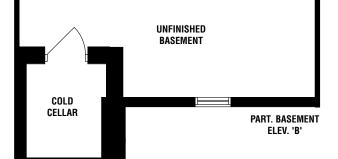
1769 SQ FT (ELEV A) | 1769 SQ FT (ELEV B)



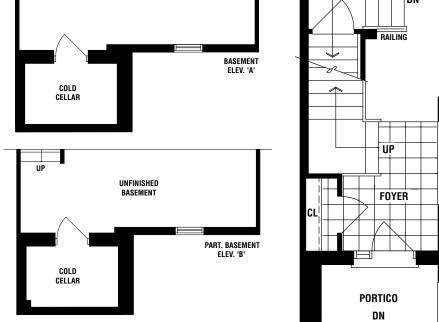


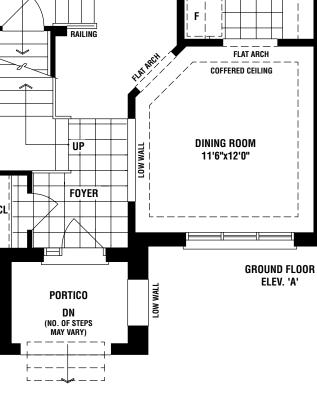
The floorplans and elevations shown, dimensions, specifications and architectural detailing are pre-construction plans and may be revised or improved as necessitated by architectural controls and the construction process. All dimensions are approximate. Actual usable floor space may vary from the stated area. House may be reversed and Purchaser agrees to accept same. Specifications subject to change without notice. Steps may vary at any exterior entrance.Illustrations are Artist's concept. Exterior railings on plans only as required by grade. E. & O.E. WMRL-1

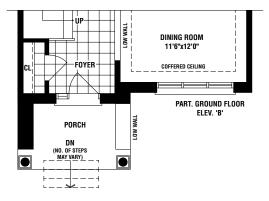
REAR LANE TOWNHOME DESIGNS

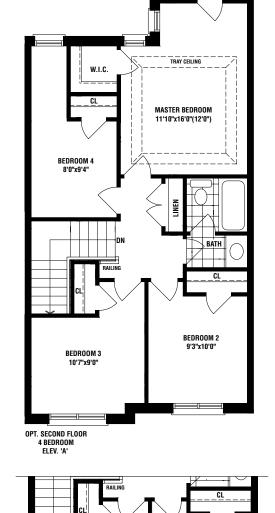
OPTIONAL BONUS ROOM - **408 SQ FT** (TOTAL OF **2223 SQ FT** ELEV A & B)





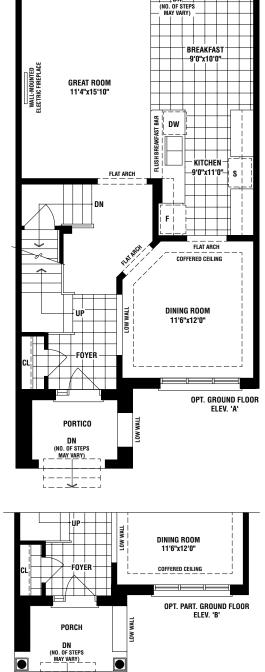




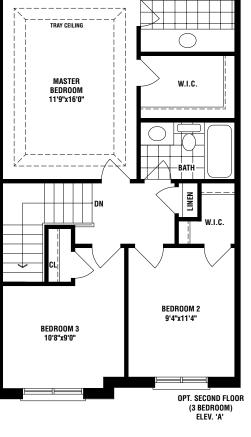


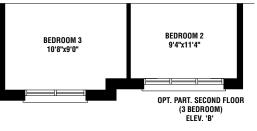
BEDROOM 3 10'7"x9'0"

OPT. SECOND FLOOR 4 BEDROOM ELEV. 'B' BEDROOM 2 9'3"x10'0"



+---+





The floorplans and elevations shown, dimensions, specifications and architectural detailing are pre-construction plans and may be revised or improved as necessitated by architectural controls and the construction process. All dimensions are approximate. Actual usable floor space may vary from the stated area. House may be reversed and Purchaser agrees to accept same. Specifications subject to change without notice. Steps may vary at any exterior entrance.Illustrations are Artist's concept. Exterior railings on plans only as required by grade. E. & O.E. WMRL-2 1906 SQ FT (ELEV A) | 1906 SQ FT (ELEV B)

REAR LANE TOWNHOME DESIGNS



The floorplans and elevations shown, dimensions, specifications and architectural detailing are pre-construction plans and may be revised or improved as necessitated by architectural controls and the construction process. All dimensions are approximate. Actual usable floor space may vary from the stated area. House may be reversed and Purchaser agrees to accept same. Specifications subject to change without notice. Steps may vary at any exterior entrance.Illustrations are Artist's concept. Exterior railings on plans only as required by grade. E. & O.E. WMRL-3E